Favorable/Unfavorable Report
Study Abroad Survey

Favorable | Neutral | Unfavorable

a. relate positively to people who are different from yourself.

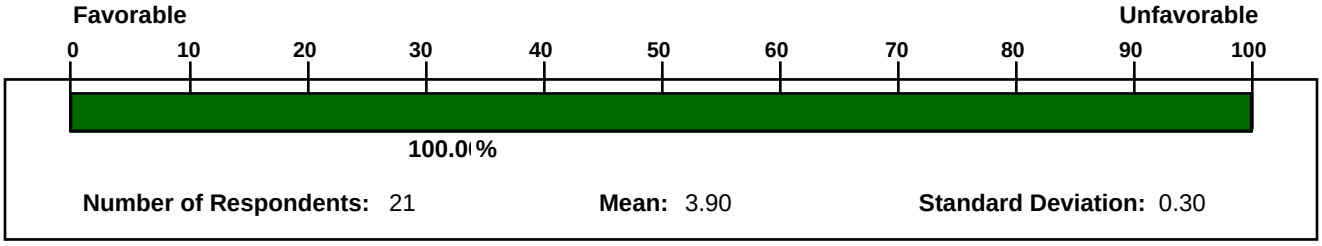

Number of Respondents: 21 **Mean:** 3.90 **Standard Deviation:** 0.30

b. personally advocate for diversity.

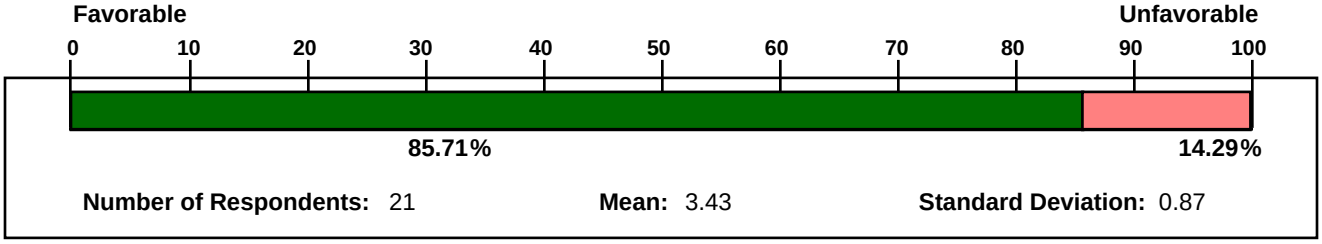

Number of Respondents: 21 **Mean:** 3.43 **Standard Deviation:** 0.87

c. appreciate the needs of others.

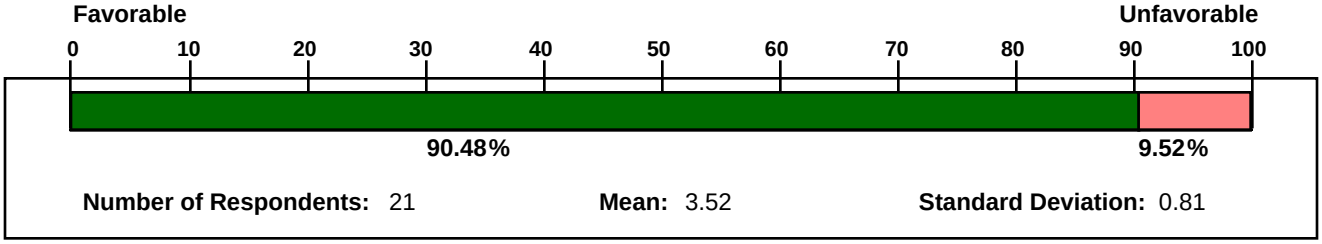

Number of Respondents: 21 **Mean:** 3.52 **Standard Deviation:** 0.81

d. participate in activities that assist the underserved and marginalized.

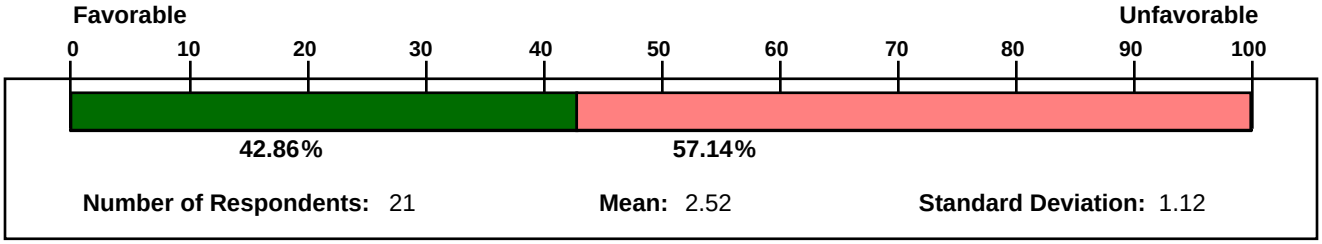

Number of Respondents: 21 **Mean:** 2.52 **Standard Deviation:** 1.12

e. take action on moral and ethical issues.

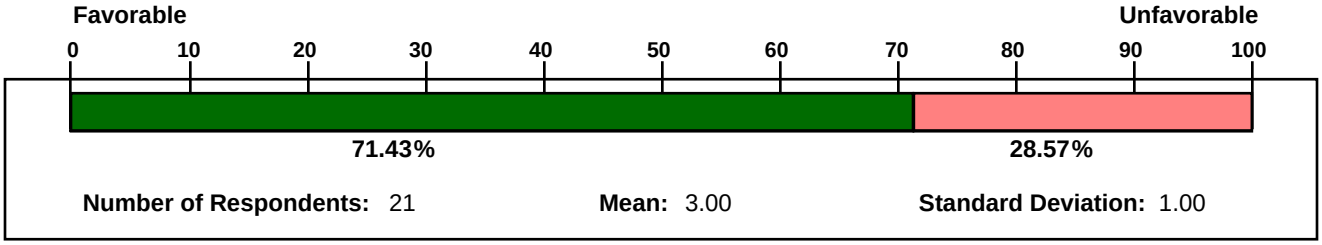

Number of Respondents: 21 **Mean:** 3.00 **Standard Deviation:** 1.00

Favorable/Unfavorable Report
Study Abroad Survey

Favorable | Neutral | Unfavorable

f. act ethically.

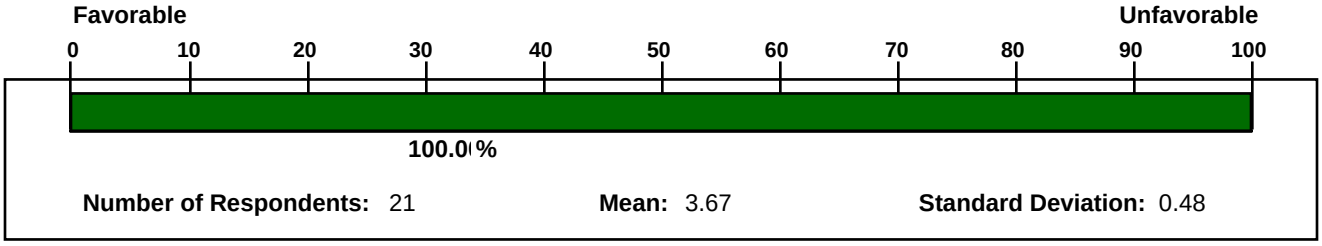

Number of Respondents: 21 **Mean:** 3.67 **Standard Deviation:** 0.48

g. be a "man [or] woman for others."

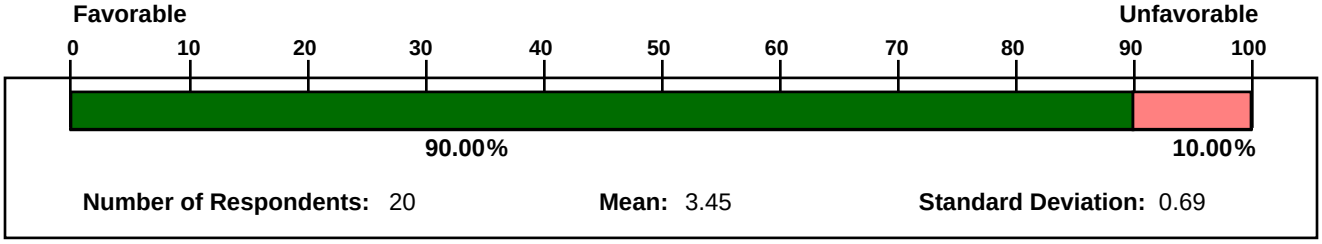

Number of Respondents: 20 **Mean:** 3.45 **Standard Deviation:** 0.69

h. work and study effectively in a multi cultural world.

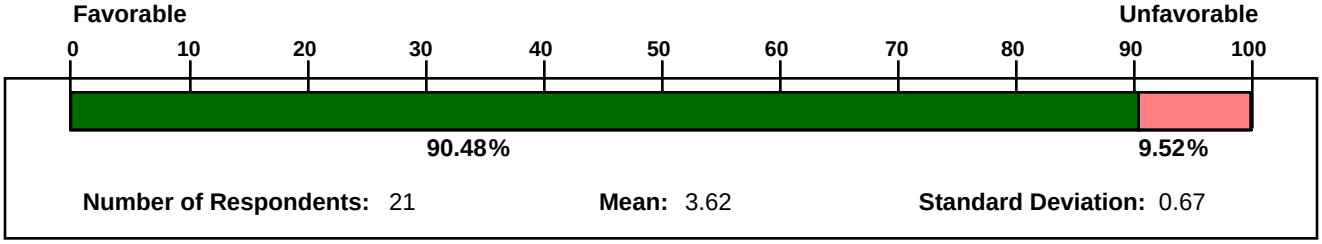

Number of Respondents: 21 **Mean:** 3.62 **Standard Deviation:** 0.67

i. become more aware of international issues.

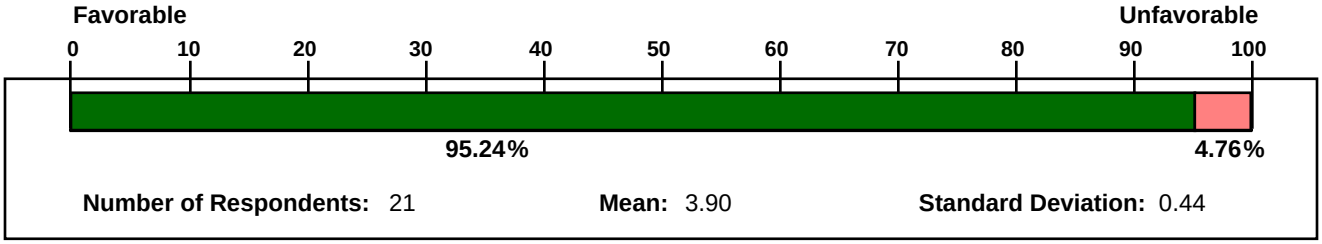

Number of Respondents: 21 **Mean:** 3.90 **Standard Deviation:** 0.44

j. appreciate differences between people.

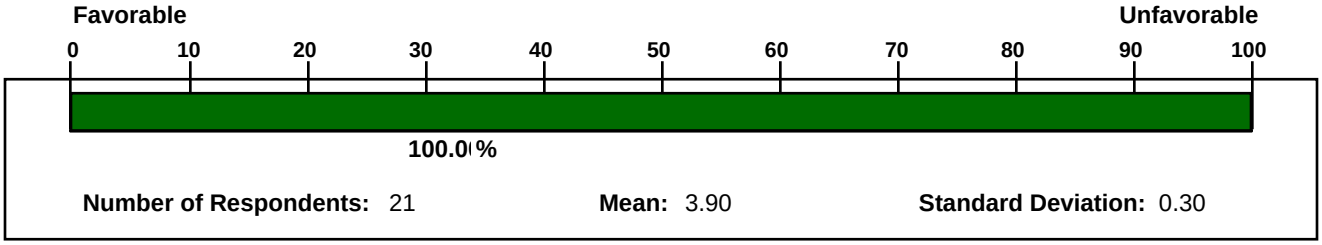

Number of Respondents: 21 **Mean:** 3.90 **Standard Deviation:** 0.30

Favorable/Unfavorable Report
Study Abroad Survey

Favorable | Neutral | Unfavorable

k. become more understanding of other people's beliefs.

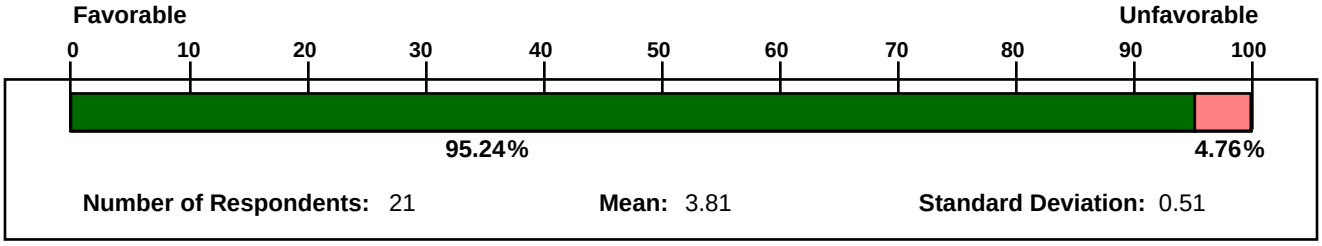

Number of Respondents: 21 **Mean:** 3.81 **Standard Deviation:** 0.51

a. learn about the culture of the country in which you studied.

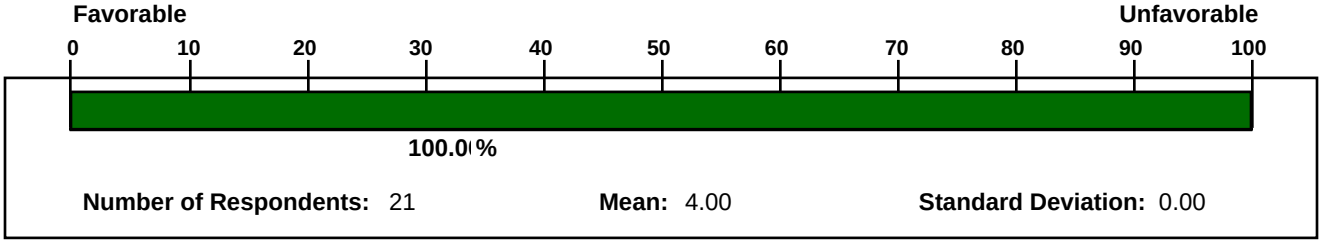

Number of Respondents: 21 **Mean:** 4.00 **Standard Deviation:** 0.00

b. develop a new sense of purpose in your life.

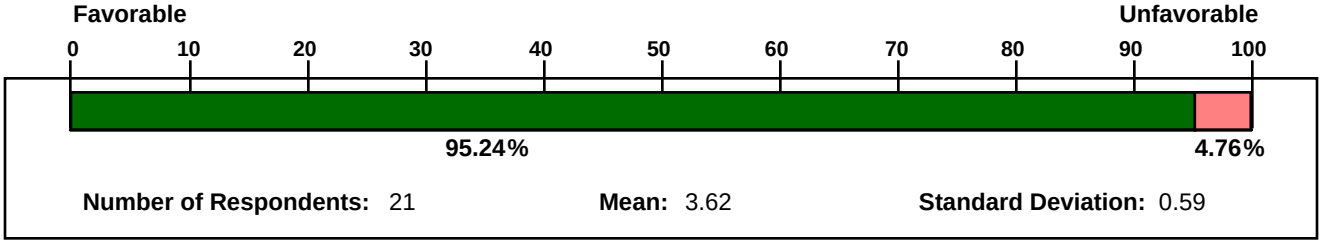

Number of Respondents: 21 **Mean:** 3.62 **Standard Deviation:** 0.59

c. explore and define your value system.

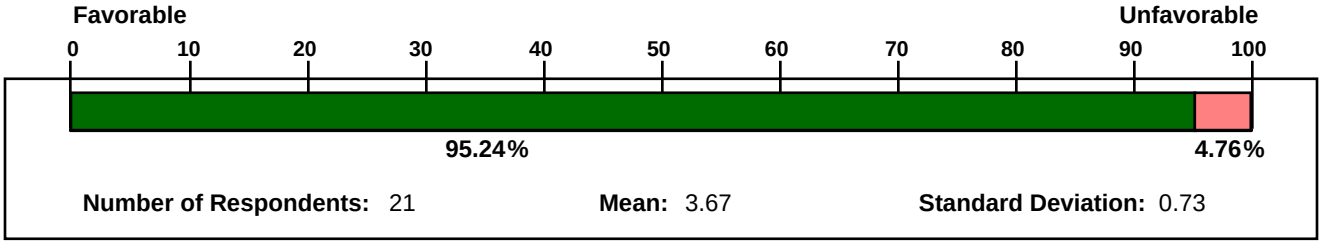

Number of Respondents: 21 **Mean:** 3.67 **Standard Deviation:** 0.73

d. gain more personal independence.

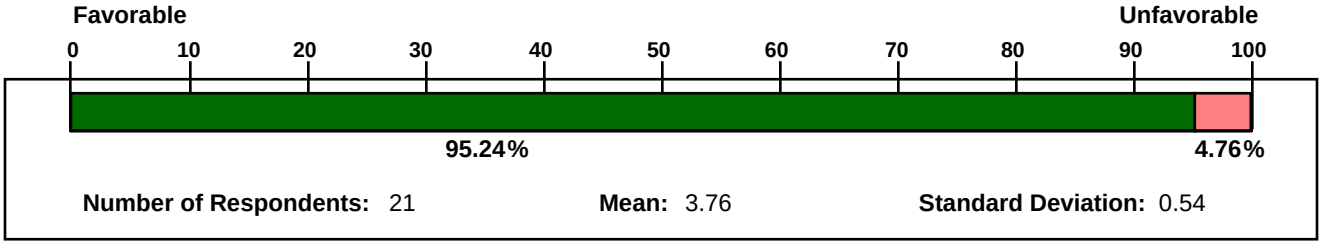

Number of Respondents: 21 **Mean:** 3.76 **Standard Deviation:** 0.54

Favorable/Unfavorable Report
Study Abroad Survey

Favorable | Neutral | Unfavorable

e. learn more about yourself.

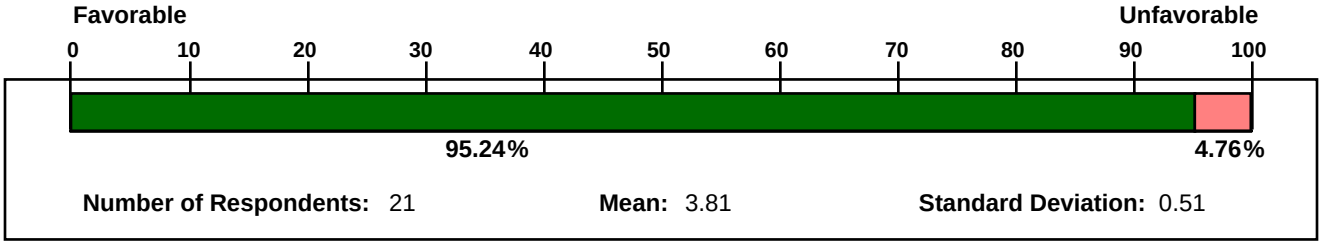

Number of Respondents: 21 **Mean:** 3.81 **Standard Deviation:** 0.51

f. compare political and economic practices of the United States with those of other nations.

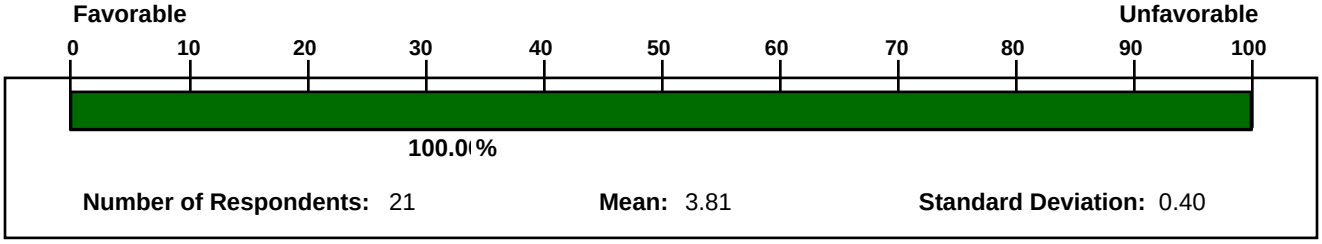

Number of Respondents: 21 **Mean:** 3.81 **Standard Deviation:** 0.40

g. become aware of value differences across cultures.

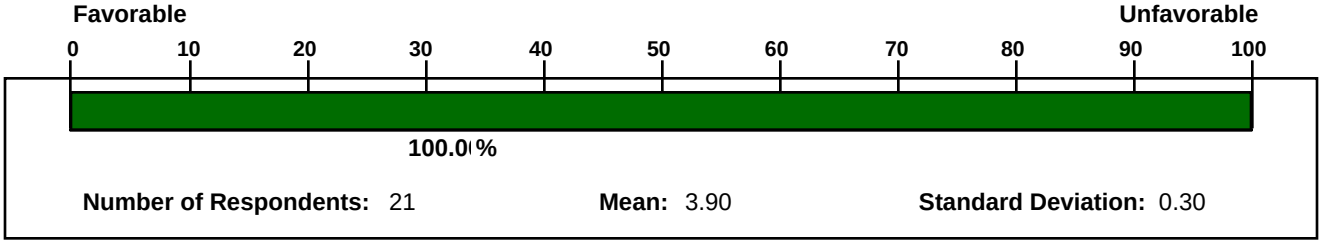

Number of Respondents: 21 **Mean:** 3.90 **Standard Deviation:** 0.30

h. make new friends.

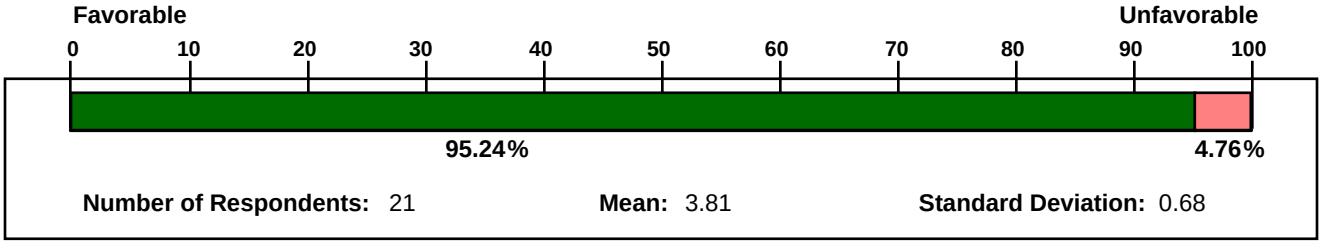

Number of Respondents: 21 **Mean:** 3.81 **Standard Deviation:** 0.68

i. gain greater understanding in the environmental interdependence of the nations of the world.

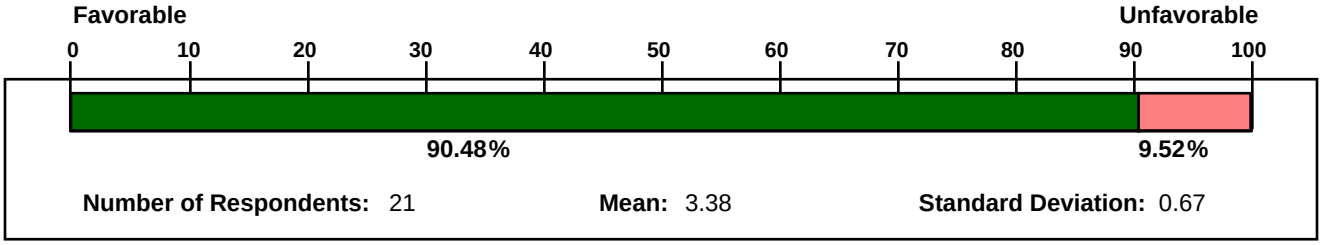

Number of Respondents: 21 **Mean:** 3.38 **Standard Deviation:** 0.67

Favorable/Unfavorable Report
Study Abroad Survey

Favorable | Neutral | Unfavorable

j. acquire a global perspective on issues that affect the modern world.

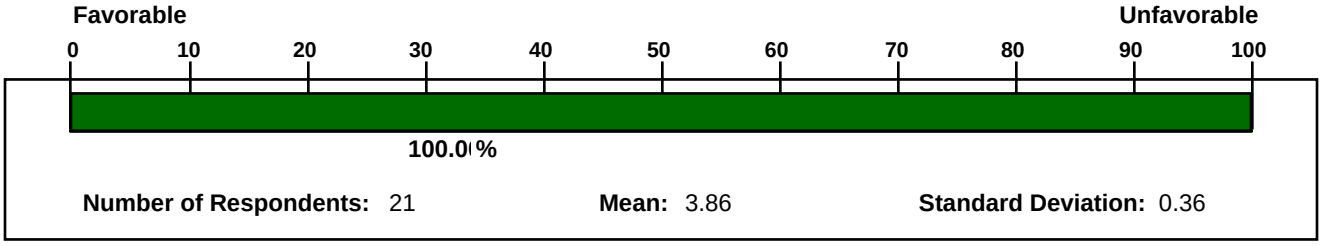

Number of Respondents: 21 **Mean:** 3.86 **Standard Deviation:** 0.36

k. understand the interdependence of contemporary societies.

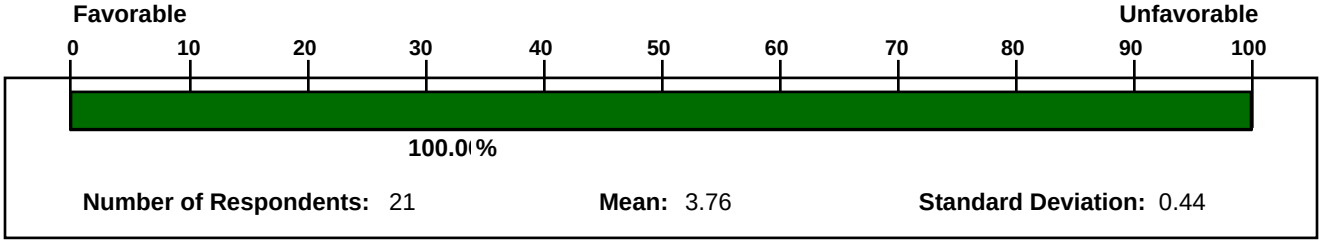

Number of Respondents: 21 **Mean:** 3.76 **Standard Deviation:** 0.44

11. To what degree did the university mission influence your decision to participate in a study abroad experience?

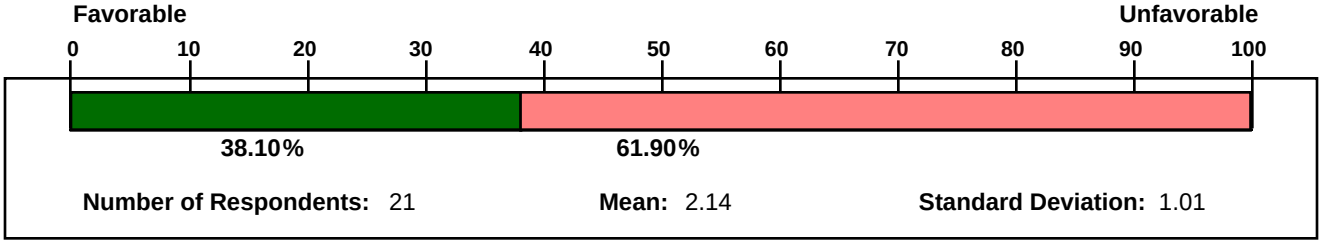

Number of Respondents: 21 **Mean:** 2.14 **Standard Deviation:** 1.01

12. Overall, how satisfied are you with your study abroad experience?

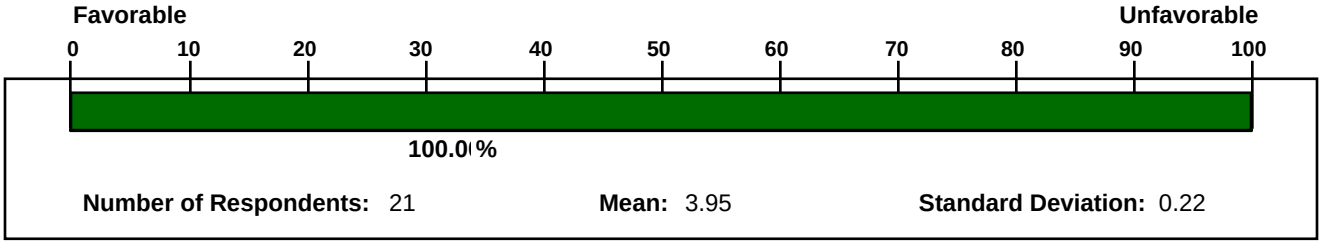

Number of Respondents: 21 **Mean:** 3.95 **Standard Deviation:** 0.22

13. How likely are you to recommend a study abroad experience to other USF students?

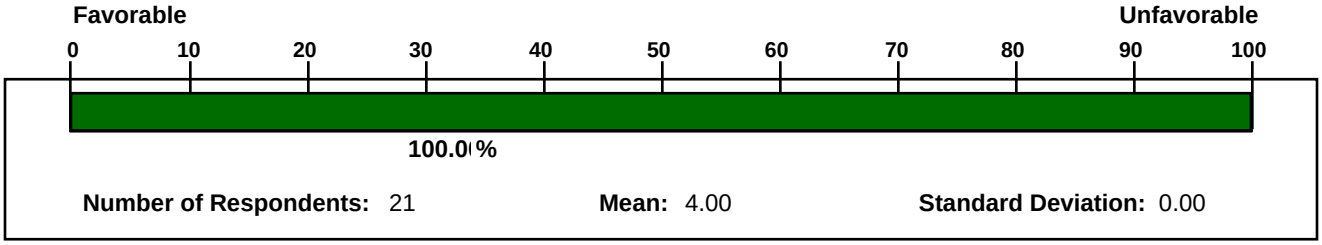

Number of Respondents: 21 **Mean:** 4.00 **Standard Deviation:** 0.00

Favorable/Unfavorable Report
Study Abroad Survey

Favorable | Neutral | Unfavorable

14. To what degree did this study abroad experience contribute to the enrichment of your major/minor program of study?

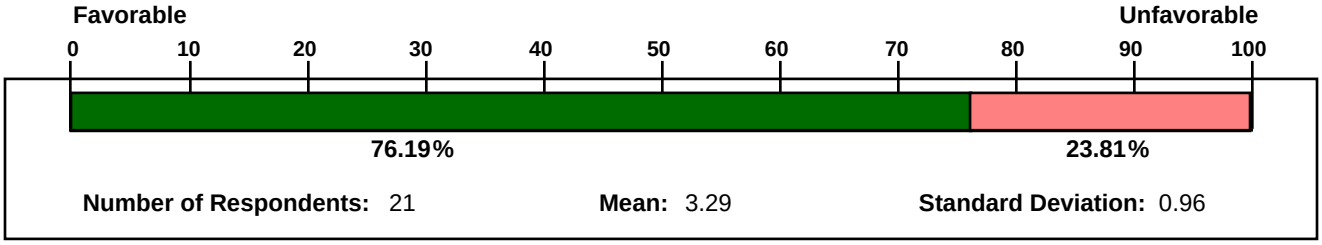

Number of Respondents: 21 **Mean:** 3.29 **Standard Deviation:** 0.96

l. learn to work with others.

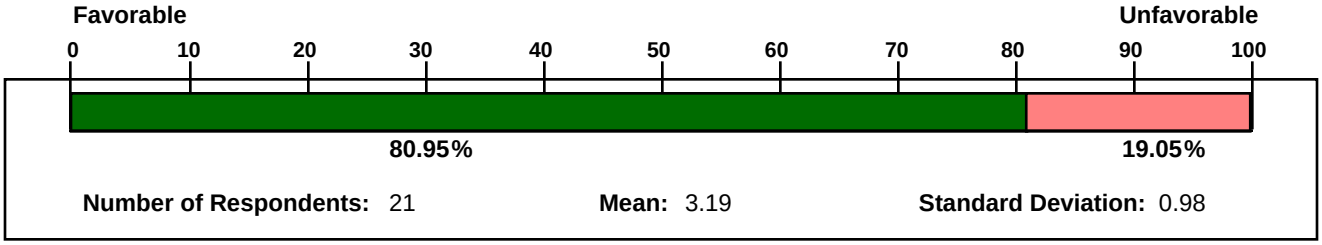

Number of Respondents: 21 **Mean:** 3.19 **Standard Deviation:** 0.98

m. appreciate a diversity of opinions.

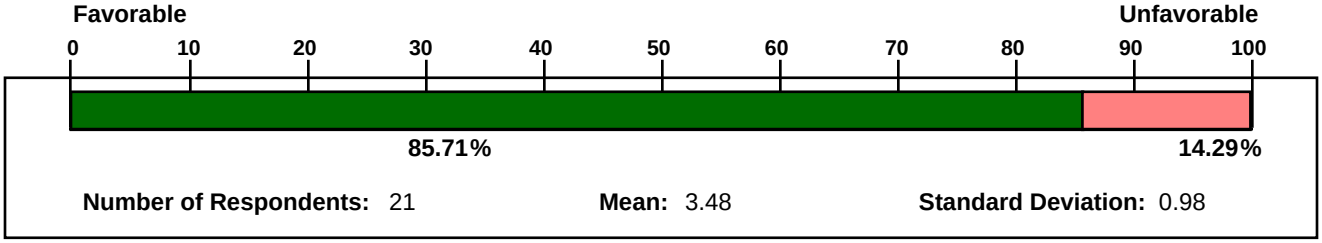

Number of Respondents: 21 **Mean:** 3.48 **Standard Deviation:** 0.98

n. gain leadership skills.

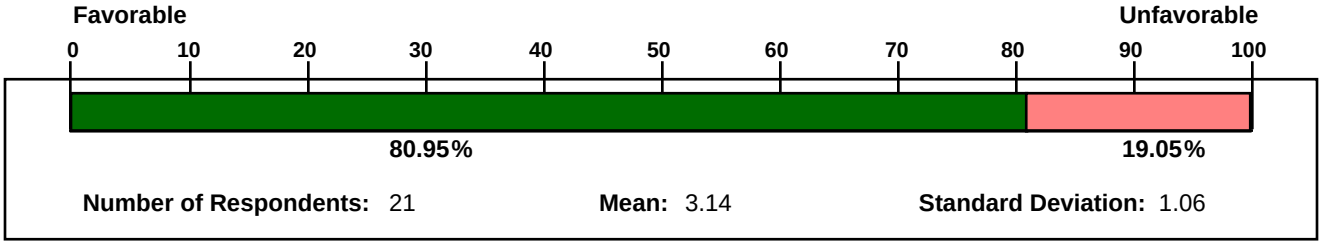

Number of Respondents: 21 **Mean:** 3.14 **Standard Deviation:** 1.06

o. gain a deeper understanding of the historical, political and socioeconomic interdependence of the United States with the rest of the world.

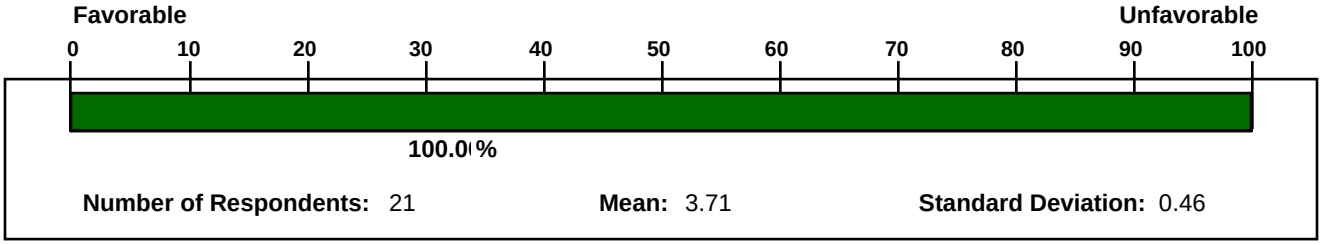

Number of Respondents: 21 **Mean:** 3.71 **Standard Deviation:** 0.46

Favorable/Unfavorable Report
Study Abroad Survey

Favorable | Neutral | Unfavorable

p. develop new spiritual dimensions of life.

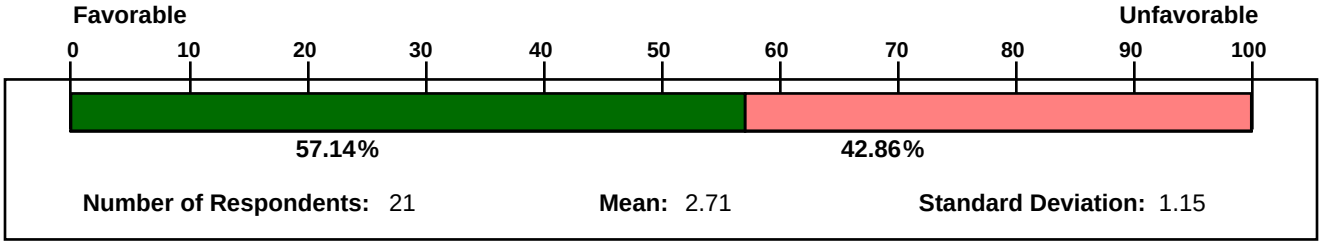

Number of Respondents: 21 **Mean:** 2.71 **Standard Deviation:** 1.15

q. understand the richness of cultures different from your own.

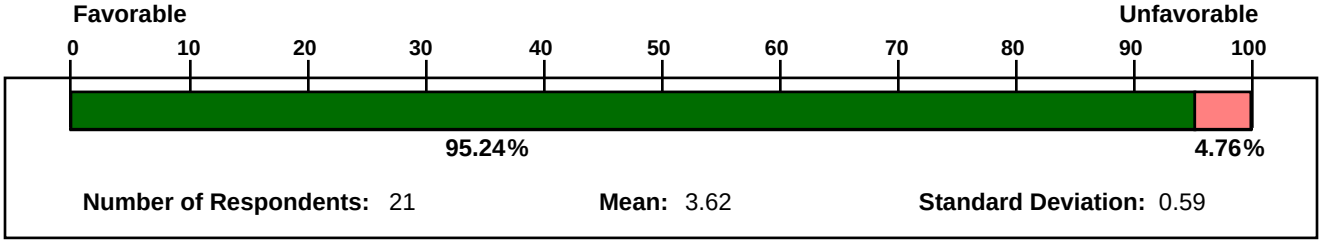

Number of Respondents: 21 **Mean:** 3.62 **Standard Deviation:** 0.59

r. learn the role of history in shaping societies.

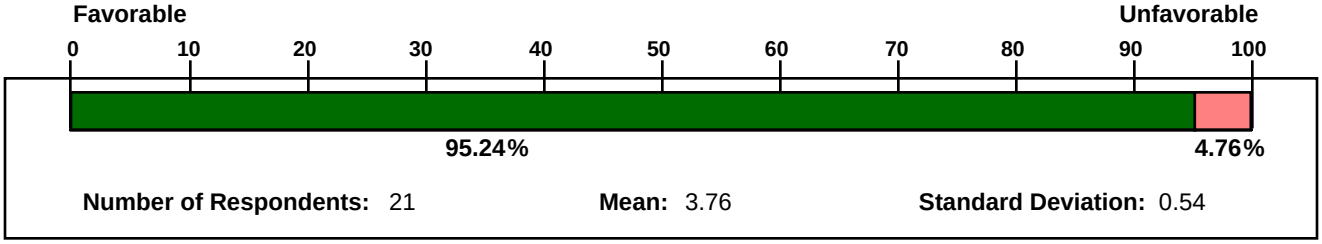

Number of Respondents: 21 **Mean:** 3.76 **Standard Deviation:** 0.54

s. improve your interpersonal communication skills.

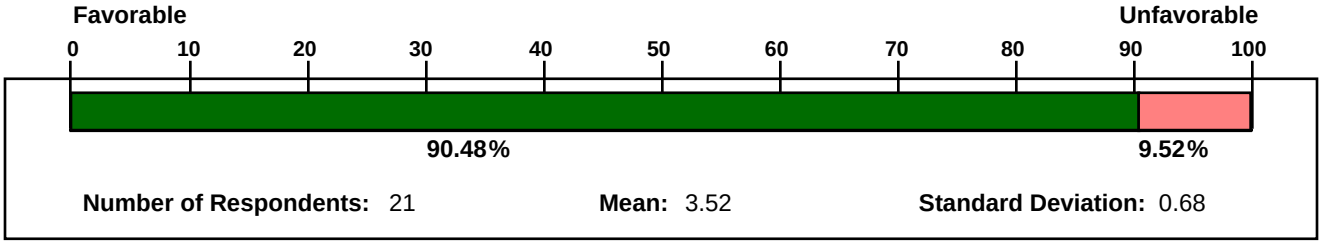

Number of Respondents: 21 **Mean:** 3.52 **Standard Deviation:** 0.68

t. develop an understanding of the world's social, environmental and economic problems.

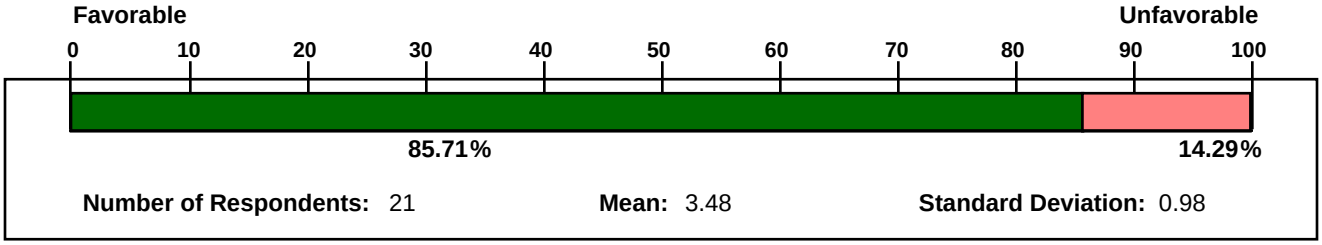

Number of Respondents: 21 **Mean:** 3.48 **Standard Deviation:** 0.98

Favorable/Unfavorable Report
Study Abroad Survey

Favorable | Neutral | Unfavorable

u. improve your ability to speak a language other than English.

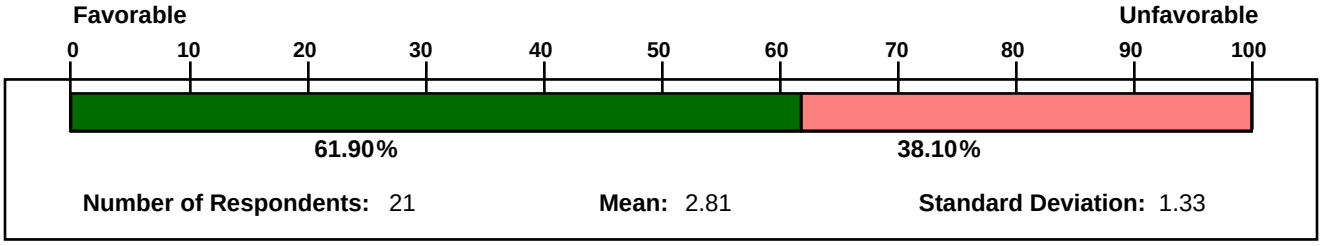

Number of Respondents: 21 **Mean:** 2.81 **Standard Deviation:** 1.33

v. take someone else's perspectives.

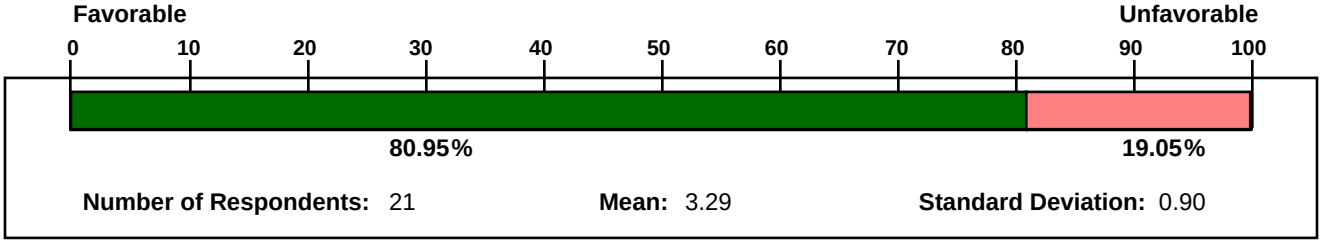

Number of Respondents: 21 **Mean:** 3.29 **Standard Deviation:** 0.90

w. better understand the social, political and economic nature of the United States.

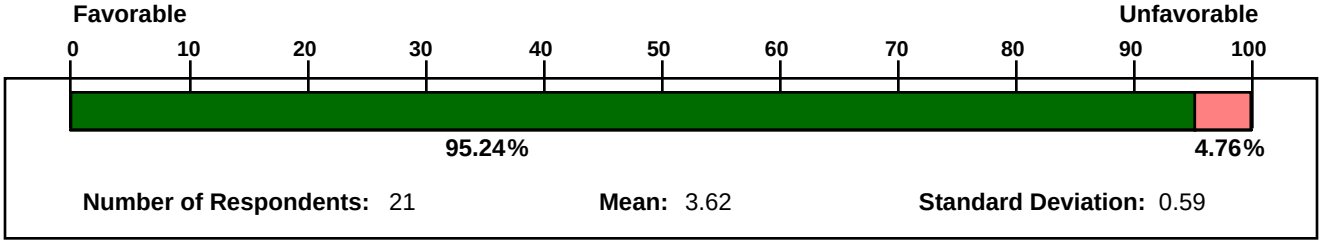

Number of Respondents: 21 **Mean:** 3.62 **Standard Deviation:** 0.59